Original Research Paper

# Improvements in quality of life over 2 years with cladribine tablets in people with relapsing multiple sclerosis: The CLARIFY-MS study

Bruno Brochet, Alessandra Solari, Jeannette Lechner-Scott, Fredrik Piehl, Dawn Langdon, Raymond Hupperts, Krzysztof Selmaj, Francesco Patti, Luis Brieva, Eva Maria Maida, Nektaria Alexandri, Andrzej Smyk, Axel Nolting, Birgit Keller, Xavier Montalban and Eva Kubala Havrdova on behalf of the CLARIFY-MS Investigators

Multiple Sclerosis Journal
2023, Vol. 29(14) 1808–1818

DOI: 10.1177/ 13524585231205962

© The Author(s), 2023.



Article reuse guidelines: sagepub.com/journalspermissions

#### Abstract

**Background:** Multiple sclerosis (MS) negatively affects health-related quality of life (HRQoL). **Objective:** To evaluate HRQoL in people with highly active relapsing MS treated with cladribine tablets (CladT; 3.5 mg/kg cumulative dose over 2 years) in CLARIFY-MS.

**Methods:** Changes in the MS quality of life (MSQoL)-54 scores were analysed using a repeated mixed-effects linear model. Subgroup analyses were performed for participants who were pretreatment-naïve and those pretreated with disease-modifying therapies (DMTs) before initiating CladT. Safety and tolerability of CladT were also assessed.

**Results:** MSQoL-54 physical (mean change = 4.86; 95% confidence interval (CI) = 3.18, 6.53) and mental health (4.80; 95% CI=3.13, 6.46) composite scores (primary endpoints) showed significant improvement at Month 24 versus Baseline (p < 0.0001). Changes in the MSQoL-54 scores were consistent across the pretreatment-naïve and DMT-pretreated subgroups. No new severe or opportunistic infections occurred. Most post-baseline lymphopenia events were Grade 1–2 in severity. Transient Grade-3 lymphopenia was observed in 19.7% (95/482) of participants. Grade-4 lymphopenia was not observed.

**Conclusions:** CladT treatment significantly improved the mean MSQoL-54 physical and mental health composite scores over 2 years. CladT efficacy in HRQoL, relapse rates and Expanded Disability Status Scale scores demonstrates its multidimensional effects in MS treatment.

*Keywords:* Cladribine tablets, CLARIFY-MS, quality of life, disease-modifying therapies, multiple sclerosis

Date received: 7 June 2023; revised: 8 September 2023; accepted: 20 September 2023.

#### Introduction

Many people with multiple sclerosis (PwMS) exhibit a highly active disease course characterised by frequent relapses, magnetic resonance imaging activity and disability progression. The symptoms, disability burden and comorbidities experienced by PwMS have a detrimental effect on their health-related quality of life (HRQoL)<sup>2</sup> and can disrupt their family, social and work lives.<sup>3</sup>

Early initiation of effective treatment may delay disease progression and disability accumulation in people with highly active relapsing MS (RMS).<sup>1,4-6</sup> Cladribine tablets (CladT) at a cumulative dose of

3.5 mg/kg over 2 years is approved for highly active RMS, as defined by clinical and imaging features.<sup>7</sup>

While clinical development programmes for CladT provide valuable information regarding its efficacy and safety,<sup>4,8</sup> its effects on HRQoL and treatment satisfaction were not evaluated as primary or secondary outcomes and have not been explored fully. Analysis of HRQoL data collected during the phase III CLARITY study revealed potential improvements in European Quality of Life-Five Dimensions (EQ-5D) scores; however, data were insufficient to draw clear inferences about outcomes using the disease-specific

Correspondence to:

#### B Brochet

INSERM U 1215, University of Bordeaux, 146, rue Léo Saignat, 33077 Bordeaux France Bordeaux cedex, France.

#### bruno.brochet@ubordeaux.fr

#### Bruno Broche

INSERM U 1215, University of Bordeaux, Bordeaux, France

#### Alessandra Solari

Unit of Neuroepidemiology, Fondazione IRCCS Istituto Neurologico Carlo Besta, Milan, Italy

#### Jeannette Lechner-Scott

University of Newcastle, Newcastle, NSW, Australia/ Division of Neurology, John Hunter Hospital, Newcastle, NSW, Australia

#### Fredrik Piehl

Department of Clinical Neuroscience, Karolinska Institutet, Stockholm, Sweden

#### Dawn Langdon

Department of Psychology, Royal Holloway, University of London, Egham, UK

# Raymond Hupperts Zuvderland Medisch

Zuyderiand Medisch Centrum Sittard, Maastricht University Medical Center, Maastricht, The Netherlands

#### Krzysztof Selmaj

Center for Neurology, Lodz,

#### Francesco Patti

Department of Medical and Surgical Sciences and Advanced Technologies, GF Ingrassia, University of Catania, and Azienda Ospedaliero Universitaria Policlinico "G. Rodolico" — San Marco, University of Catania, Italy

#### Luis Brieva

IRBILeida, Hospital Arnau de Vilanova, Lérida, Spain

Multiple Sclerosis Quality of Life (MSQoL)-54 instrument.9

The CLARIFY-MS study evaluated changes in the HRQoL of people with highly active RMS treated with CladT over 24 months. The 6-month interim analysis from this study demonstrated that CladT was well tolerated and exhibited high treatment satisfaction levels according to the Treatment Satisfaction Questionnaire for Medication (TSQM; version 1.4) scores in both treatment-naïve and disease-modifying therapy (DMT) experienced participants during the first treatment course. Here we report changes in MSQoL-54 physical and mental health composite scores (PCS and MCS) at 24 months from baseline as the primary outcome measure, along with other efficacy and safety findings from CLARIFY-MS.

## Participants and methods

#### Study design

CLARIFY-MS was a 2-year, prospective, open-label, exploratory, single-arm, multicentre, phase IV study (Supplementary Figure S1) conducted at 85 centres across 18 countries between June 2018 and August 2021.

Eligible participants were aged ≥ 18 years with an Expanded Disability Status Scale (EDSS) score of ≤ 5.0 and highly active RMS (defined as one relapse in the previous year and ≥ 1 T1 gadolinium-enhanced lesions or ≥ 9T2 lesions while receiving treatment with other DMTs or  $\geq 2$  relapses in the previous year regardless of receiving any DMT).7,10 Detailed inclusion and exclusion criteria have been reported previously.10 Eligible participants received CladT at a cumulative dose of 3.5 mg/kg over 2 years, with 2 weeks of active treatment per course (Weeks 1 and 5 of each year). Each treatment week comprised 4 or 5 days on which a participant received 10 or 20 mg (one or two tablets) of cladribine as a single daily dose, depending on body weight. The study was completed at the 24-month visit.

The MSQoL-54 instrument is a combination of the 36-Item Short Form Health Survey (SF-36) and 18 additional MS-specific items. <sup>11</sup> Based on expert recommendations, a prespecified improvement of ≥ 5 points was considered as minimal clinically important difference (MCID) for the SF-36 standardised physical component scale and MSQoL-54 composite scores.

All screening, Baseline, Month 2 and 6 visits were done before the coronavirus disease 2019 (COVID-19)

pandemic. For most participants, Month 12 and 12b visits were completed pre-COVID-19, while Month 14 and 18 visits were completed post-COVID-19. All Month 24 visits were completed post-COVID-19 (Supplementary Figure S1). The HRQoL outcomes reported by the participants were collected consistently throughout the study without using any bimodal data collection methods. Patient-reported outcomes (PROs) were completed on hand-held tablet devices, onsite at the clinics.

#### **Endpoints**

The primary objective of this study was to assess the HROoL using the MSOoL-54 instrument in people with highly active RMS treated with CladT over 24 months. The primary endpoints were changes in MSQoL-54 PCS and MCS at 24 months compared with baseline. The secondary objective was to evaluate treatment satisfaction with CladT using the TSQM (version 1.4) at 6 months. The full list of tertiary endpoints has been reported previously. 10 Tertiary endpoints discussed here are changes from baseline in MSOoL-54 PCS and MCS at Month 12 and overall quality of life (QoL) scores at Months 12 and 24; TSOM (version 1.4) global satisfaction scores at Months 12 and 24; TSQM (version 1.4) treatment effectiveness, side effects and convenience scores at Months 6, 12 and 24; annualised relapse rates (ARRs) over 24 months; EDSS scores at Months 6, 12, 18 and 24; 6-month confirmed disability progression (6mCDP); and treatment-emergent adverse events (TEAEs), serious TEAEs and lymphocyte counts gradings (based on National Cancer Institute Common Terminology Criteria for Adverse Events version 5.0)12 up to Month 24 visit.

Herein, qualifying relapses were required to meet several standard criteria described previously.  $^{10}$  6mCDP was defined as an increase in  $\geq 1.5, \geq 1$  or  $\geq 0.5$  points if baseline EDSS scores were 0, 0.5–4.5 (inclusive) or  $\geq 5$  points, respectively, confirmed after 6 months.

#### Statistical analysis

Participants who received ≥1 dose of CladT were included in the treated set (TS) and were further grouped into two subgroups: those who did not receive any DMTs before CladT treatment (pretreatment-naïve subgroup) and those who received DMTs at any time before CladT treatment (DMT-pretreated subgroup).

Changes in MSQoL-54 composite scores were analysed using a repeated-measures mixed-effects linear

**Eva Maria Maida** Multiple Sclerosis Center, Vienna, Austria

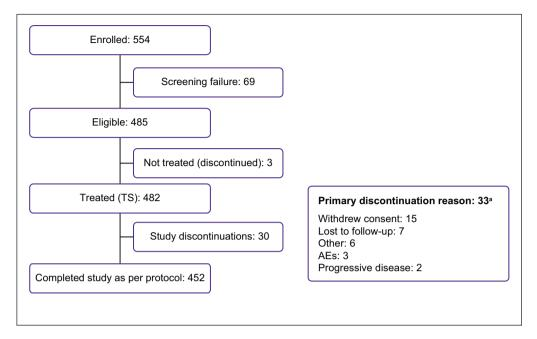
Nektaria Alexandri Andrzej Smyk Axel Nolting Birgit Keller Merck Healthcare KGaA, Darmstadt, Germany

#### Xavier Montalban

Department of Neurology-Neuroimmunology Centre of Multiple Sclerosis of Catalonia (Cemcat), University Hospital Vall d'Hebron, Barcelona, Spain

# **Eva Kubala Havrdova**Department of Neurology and Center for Clinical

and Center for Clinical Neuroscience, First Medical Faculty, Charles University, Prague, Czech Republic



**Figure 1.** Participant disposition. AE: adverse event; TS: treated set. 
<sup>a</sup>Includes untreated participants.

model that was adjusted for baseline MSQoL-54 composite scores, baseline EDSS scores, age and within-country correlations (pre-planned analyses), along with gender and time since diagnosis (post hoc analyses). In addition, separate post hoc analyses were performed to compare baseline demographics and disease characteristics of participants with and without data available for MSQoL-54 assessments and to evaluate MSQoL-54 subscale data.

The secondary and tertiary endpoints were assessed using methods similar to those used for the primary endpoints, wherever applicable. ARRs were estimated using Poisson regression. Data from the second year of treatment were excluded from the efficacy analyses if a participant delayed their second course of treatment by > 3 months. For the analysis of all the secondary and tertiary efficacy endpoints, differences with a p-value of  $\le 0.05$  were considered nominally statistically significant as no adjustments for multiple testing were performed. All statistical tests were two-sided with 95% confidence intervals (CIs). Safety data were analysed descriptively.

#### Results

#### **Participants**

Overall, 554 people with highly active RMS were enrolled, 485 of whom met the eligibility criteria.

Among them, 482 received  $\geq 1$  dose of CladT and were included in the TS. In total, 461 participants started the second annual treatment course. Twenty participants had a delay of > 3 months in starting the second treatment course owing to lymphopenia (n=7) or unknown reasons (n=13). In total, 432 participants completed the first and second annual treatment courses, with a treatment compliance of 100% and without a delay of  $\geq 3$  months in starting the second treatment course. Among the 21 participants who did not start treatment in the second year, 11 discontinued before the Month 12 visit. Finally, 452 participants completed the study at or after Month 24 visit (Figure 1).

Baseline participant demographic and disease characteristics are summarised in Table 1. Participants in the TS had a mean ( $\pm$  SD) age of 37.4 ( $\pm$  10.39) years and were predominantly female (70.1%). Overall, the mean ( $\pm$  SD) time since the onset of MS was 99.1 ( $\pm$  89.8) months. Most participants (94.1%) experienced one-to-two relapses within the previous 12 months before starting CladT. The mean ( $\pm$  SD) MSQoL-54 PCS and MCS for the TS at baseline were 60.2 ( $\pm$  19.7) and 61.2 ( $\pm$  21.7), respectively.

Overall, 348 participants had previous DMT exposure matching the criteria for the DMT-pretreated subgroup, whereas the remaining 134 were included in the pretreatment-naïve subgroup during the analyses.

**Table 1.** Baseline participant demographic and disease characteristics for the TS.

	Pretreatment-naïve $n=134$	DMT-pretreated $n=348$	Total N=482	
Mean age ± SD, years	$35.2 \pm 11.3$	$38.3 \pm 9.9$	$37.4 \pm 10.4$	
Female, $n$ (%)	89 (66.4)	249 (71.6)	338 (70.1)	
Mean time since the onset of MS $\pm$ SD, months	$42.6 \pm 58.7$	$120.9 \pm 90.3$	$99.1 \pm 89.8$	
Mean time since the diagnosis of MS ± SD, months	$16.40 \pm 32.97$	$95.62 \pm 76.47$	$73.59 \pm 76.04$	
No. of relapses within 12 months prior to baseline visit, $n$ (%)				
0	0 (0.0)	4 (1.1)	4 (0.8)	
1	35 (26.1)	225 (64.7)	260 (53.9)	
≥2	99 (73.9)	119 (34.2)	218 (45.2)	
EDSS, median (range)	2.0 (0.0-5.0)	2.5 (0.0-5.0)	2.5 (0.0-5.0)	
DMT use in prior 6 months to start of study, $n$ (%)	0 (0.0)	287 (82.5)	287 (59.5)	
MSQoL-54 composite score <sup>a</sup> , mean ± SD				
Physical health	$62.5 \pm 19.7$	$59.3 \pm 19.6$	$60.2 \pm 19.7$	
Mental health	$61.8 \pm 21.8$	$61.0 \pm 21.7$	$61.2 \pm 21.7$	

DMT: disease-modifying therapy; EDSS: Expanded Disability Status Scale; MS: multiple sclerosis; MSQoL-54: Multiple Sclerosis Quality of Life-54 instrument; N: total number of participants; SD: standard deviation; TS: treated set. 

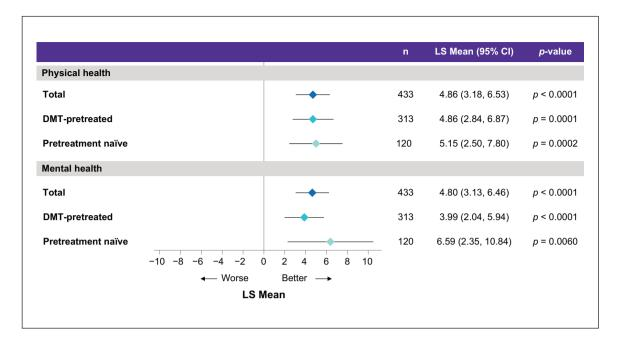
aPretreatment-naïve, n = 124; DMT-pretreated, n = 326; Total, N = 450.

The mean time ( $\pm$  SD) since the onset of MS was 42.6 ( $\pm$  58.7) and 120.9 ( $\pm$  90.3) months in the pretreatment-naïve and DMT-pretreated subgroups, respectively. The mean MSQoL-54 PCS and MCS were similar in both subgroups at baseline (Table 1). Among the 348 participants who previously received DMTs, 287 (82.5%) received DMTs within 6 months before starting CladT. Most participants switched from interferons (IFNs; n=84/348; 24.1%) and dimethyl fumarate (n=63/348; 18.1%) to CladT. Other common previous treatments included glatiramer acetate (n=41/348; 11.8%), teriflunomide (n=39/348; 11.2%) and fingolimod (n=38/348; 10.9%).

# MSQoL-54 composite scores

Of the 482 participants treated with CladT, 433 were included in the mixed-model analysis of the MSQoL-54 data; as those without MSQoL-54 baseline data or any follow-up assessments (n=49) did not have any data available for the analysis. The least squares (LS) mean MSQoL-54 PCS and MCS (primary endpoints) improved significantly at Month 24 by 4.86 (95% CI=3.18, 6.53; p<0.0001) and 4.80 (95% CI=3.13, 6.46; p<0.0001) points, respectively, versus baseline (Figure 2). In the TS, a change in scores from baseline to the Month 24 visit of  $\geq$ 5 points (i.e. a change exceeding the MCID as defined for the study) for MSQoL-54 PCS and MCS was achieved by 47.1%

(181/384) and 44.5% (171/384) of participants, respectively. Changes in LS mean MSQoL-54 composite scores were consistent for both subgroups, as indicated by the overlapping CIs for the parameter estimates (Figure 2). Significant improvements in the LS mean MSQoL-54 composite scores were also observed at Month 12 (PCS: 4.45 (95% CI=2.82, 6.08); MCS: 4.67 (3.13, 6.21); both p < 0.0001); scores at Month 12 were similar to those at Month 24. Baseline demographic and disease characteristics were mostly similar between participants with and without data available for MSQoL-54 analysis (Supplementary Table S1). Owing to technical difficulties in setting up the electronic-PRO functionality in some countries, some participants did not have any MSQoL-54 assessments which contributed to varying distribution of participants across the countries. As expected, the changes in the PCS and MCS were dependent on the respective scores at baseline. The pre-planned analysis showed that participants with high baseline scores tended to exhibit lower PCS and MCS post-baseline, thus demonstrating some regression to the mean. Age and EDSS had marginal impact. Post-baseline scores also tended to be lower for older participants or those with higher EDSS scores at baseline (Supplementary Table S2). A post hoc analysis of the data revealed that time since diagnosis impacted both MSQoL-54 MCS and PCS, whereas gender had no predictive value on either composite score (Supplementary Table S3).



**Figure 2.** MSQoL-54 PCS and MCS: change from baseline to the Month 24 according to the subgroups in the TS. CI: confidence interval; DMT: disease-modifying therapy; LS: least squares; MCS: mental health composite score; MSQoL-54: multiple Sclerosis Quality of Life-54 instrument; PCS: physical health composite score; TS: treated set. Error bars indicate CIs.

# MSQoL-54 overall QoL and individual subscale scores

The LS mean MSQoL-54 overall QoL scores improved significantly by 2.71 (95% CI=1.32, 4.10; p=0.0001) and 2.88 (95% CI=1.41, 4.34; p=0.0001) points at Months 12 and 24, respectively, versus baseline. A post hoc analysis of the individual MSQoL-54 subscale scores showed improvements at Months 12 and 24 (versus baseline) across most MSQoL-54 subscales. The highest changes in LS mean MSQoL-54 scores from baseline to Month 24 were observed for role limitations owing to physical problems (12.19; 95% CI=8.78, 15.60), health distress (9.09; 95% CI=6.42, 11.76) and emotional problems (6.97; 95% CI=1.68, 12.26) (Figure 3).

#### **TSOM**

The 6-month LS mean TSQM (version 1.4) global satisfaction score (secondary endpoint) was 72.02 (95% CI=68.76, 75.28). The LS mean global satisfaction, effectiveness, side effects and convenience scores remained similar across Months 6, 12 and 24 (Supplementary Figure S2).

#### Qualifying relapse/ARR

The estimated ARRs of the qualifying relapses were 0.13 (95% CI=0.11, 0.16), 0.08 (95% CI=0.05, 0.13)

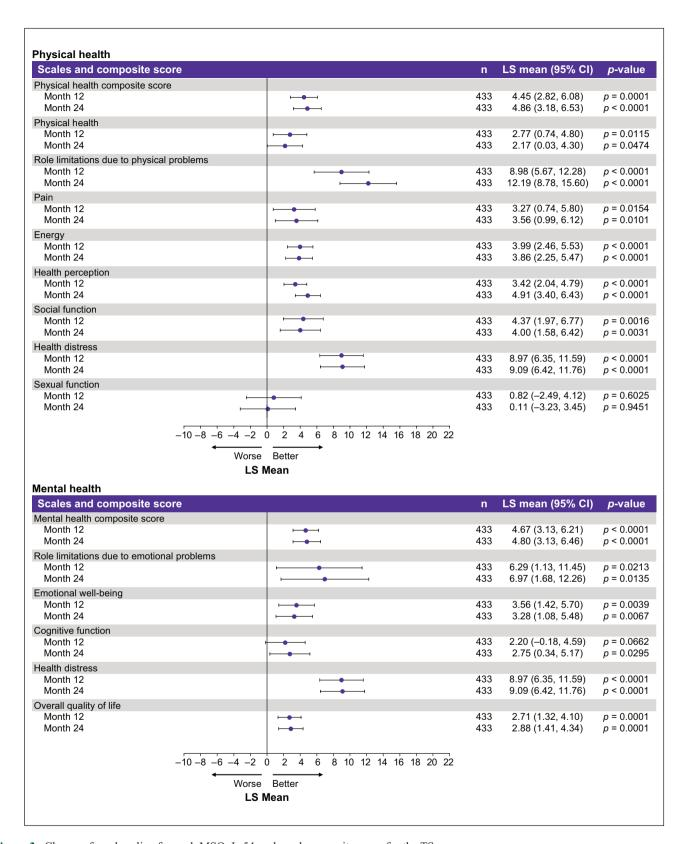
and 0.15 (95% CI=0.12, 0.18) in the TS, pretreatment-naïve and DMT-pretreated subgroups, respectively. In the TS, 91/482 participants (18.9%; pretreatment-naïve: 21/134, 15.7%; DMT-pretreated: 70/348, 20.1%) experienced a qualifying relapse during the study. Overall, 83 participants (17.2%; pretreatment-naïve: n=19/134, 14.2%; DMT-pretreated: n=64/348, 18.4%) with  $\ge 1$  qualifying relapse required steroid treatment, whereas 24 participants (5.0%; pretreatment-naïve: 6/134, 4.5%; DMT-pretreated: 18/348, 5.2%) with  $\ge 1$  qualifying relapse required hospitalisation.

## EDSS and 6mCDP

The median EDSS score at all the timepoints was 2.5 for the TS and DMT-pretreated subgroup, and 2.0 for the pretreatment-naïve subgroup (Supplementary Figure S3). During the treatment period, most participants in the TS (88.0%; 424/482), pretreatment-naïve (88.1%; 118/134) and DMT-pretreated (87.9%; 306/348) subgroups were free from 6mCDP.

#### Safety

Of the 482 participants in the TS, 376 (78.0%) experienced ≥ 1 TEAE after starting CladT (Table 2). The most common TEAEs were headache (21.8%; 105/482 participants), lymphopenia (15.1%; 73/482



**Figure 3.** Changes from baseline for each MSQoL-54 scale and composite score for the TS. CI: confidence interval; LS: least squares; MSQoL-54: multiple Sclerosis Quality of Life-54 instrument; TS: treated set. Error bars indicate CIs.

Table 2. Summary of TEAEs in the TS.

No. of participants with:	Pretreatment-naïve $n=134$ $n$ (%)	DMT-pretreated $n = 348$ $n$ (%)	Total N=482 n (%)		
Any TEAE <sup>a</sup>	109 (81.3)	267 (76.7)	376 (78.0)		
Mild	55 (41.0)	136 (39.1)	191 (39.6)		
Moderate	47 (35.1)	122 (35.1)	169 (35.1)		
Severe	7 (5.2)	9 (2.6)	16 (3.3)		
Any study treatment-related TEAE <sup>a</sup>	53 (39.6)	137 (39.4)	190 (39.4)		
Mild	33 (24.6)	67 (19.3)	100 (20.7)		
Moderate	17 (12.7)	66 (19.0)	83 (17.2)		
Severe	3 (2.2)	4 (1.1)	7 (1.5)		
Any serious TEAE	8 (6.0)	18 (5.2)	26 (5.4)		
Any study treatment-related serious TEAE	2 (1.5)	3 (0.9)	5 (1.0)		
Any TEAE leading to permanent discontinuation of the study treatment	1 (0.7)	8 (2.3)	9 (1.9)		
TEAEs observed in > 4% of the total population <sup>b</sup>					
Headache	29 (21.6)	76 (21.8)	105 (21.8)		
Lymphopenia	13 (9.7)	60 (17.2)	73 (15.1)		
Nasopharyngitis	27 (20.1)	38 (10.9)	65 (13.5)		
Upper respiratory tract infection	17 (12.7)	30 (8.6)	47 (9.8)		
Urinary tract infection	12 (9.0)	27 (7.8)	39 (8.1)		
Back pain	12 (9.0)	26 (7.5)	38 (7.9)		
Fatigue	13 (9.7)	17 (4.9)	30 (6.2)		
Influenza	9 (6.7)	20 (5.7)	29 (6.0)		
Pain in extremity	12 (9.0)	14 (4.0)	26 (5.4)		
Nausea	9 (6.7)	16 (4.6)	25 (5.2)		
Oral herpes	6 (4.5)	19 (5.5)	25 (5.2)		
Bronchitis	6 (4.5)	17 (4.9)	23 (4.8)		
Arthralgia	9 (6.7)	11 (3.2)	20 (4.1)		

DMT: disease-modifying therapy; MedDRA: Medical dictionary for Regulatory Activities; TEAE: treatment-emergent adverse event; TS: treated set.

participants) and nasopharyngitis (13.5%; 65/482 participants). Overall, 3.1% (15/482) participants experienced COVID-19-associated TEAEs. Most participants experienced mild (39.6%; 191/482) or moderate (35.1%; 169/482) TEAEs. Severe TEAEs were observed in 3.3% (16/482) participants.

Serious TEAEs (Supplementary Table S4) were observed in 26/482 (5.4%) participants, of which 5 (1.0%) were reported to be potentially related to the study treatment (overdose, n=3; cervical dysplasia, n=1; upper respiratory tract infection, n=1).

Nine out of 482 (1.9%) participants permanently discontinued study treatment due to TEAEs. No deaths were reported during this study.

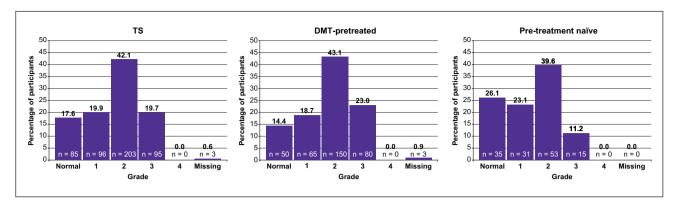
As per the laboratory assessments, most post-baseline lymphopenia events were Grade 1–2 in severity. Transient Grade-3 lymphopenia was observed in 19.7% (95/482) of participants. No cases of Grade-4 lymphopenia were observed. Frequency of Grade-3 lymphopenia was higher in the DMT-pretreated subgroup (23.0%; 80/348) than the pretreatment-naïve subgroup (11.2%; 15/134) (Figure 4).

#### **Discussion**

The CLARIFY-MS study assessed changes in HRQoL of participants treated with CladT 3.5 mg/kg over 24 months. The mean MSQoL-54 PCS and MCS scores at Month 24 improved significantly from baseline. ARRs of the qualifying relapses in CLARIFY-MS

<sup>&</sup>lt;sup>a</sup>Worst severity per participant was reported.

bMedDRA version 24.0.



**Figure 4.** Highest post-baseline grade of lymphopenia. DMT: disease-modifying therapy; NCI-CTCAE: National Cancer Institute-Common Criteria for Adverse Events; TS: treated set. Absolute lymphocyte count grading was done based on NCI-CTCAE version 5.0. TS, N = 482; DMT-pretreated, n = 348; pretreatment-naïve, n = 134.

were comparable with those reported by the phase III CLARITY study;<sup>4</sup> median EDSS scores remained stable throughout this study. No new safety signals were revealed; in particular, there were no new severe or opportunistic infections. These data from CLARIFY-MS supplement the extensively published clinical trial findings regarding the efficacy and safety of CladT,<sup>4,8</sup> while substantially enhancing our understanding of the effect of CladT on the participants' HRQoL.

HRQoL assessment provides essential information regarding the possible benefits and risks of DMTs beyond the clinician-reported outcomes. 11,13 Measuring HROoL and other PROs can increase awareness of clinicians regarding the concerns and priorities of patients, ultimately enhancing shared decision-making and patient-centred care. 11,14 HRQoL improvement is a key component of drug efficacy in MS.15 Findings from small randomised controlled trials and observational studies involving PwMS indicate that treatment with DMTs is linked to either prevention of worsening, stabilisation or improvement of HROoL.<sup>11</sup> However, limited prospective data are available regarding HROoL in large trials involving PwMS, particularly with regard to disease-specific measures. In the phase IV EPOC study, PwMS who switched from injectable platform therapies (glatiramer acetate and IFNs) to fingolimod exhibited higher SF-36 PCS and MCS compared with the PCS of those continuing therapy with IFN-β1b and IFN-β1a. 16,17 The HRQoL data from the phase III CARE-MS I and II studies showed that more PwMS who received alemtuzumab recorded improvements in the SF-36 PCS than those who received IFN-β1a.<sup>18</sup> In the phase III OPERA-II study,

the PwMS who received ocrelizumab demonstrated a greater adjusted mean change in the SF-36 PCS scores from baseline than those who received IFN-β1a.<sup>19</sup> These findings indicate that high-efficacy therapies are linked to greater improvements in HRQoL than platform therapies in PwMS. In the CLARIFY-MS study, CladT significantly improved the MSQoL-54 PCS and MCS over 2 years, but in a dedicated HRQoL study in a cohort with highly active RMS, using a disease-specific scale.

Despite the growing interest in exploring HRQoLrelated endpoints in clinical studies, their subjective nature and potential for large inter-individual variation renders it difficult to interpret the clinical relevance of such changes. MCID sets a threshold value for changes in a scale or instrument considered clinically relevant. 11,20-22 Several studies have selected changes of 0.5 times the SD for HRQoL scores as clinically relevant. 11,21,23 Based on these findings and expert recommendations, the MCID was defined (from baseline to Week 24) as ≥ 5 for the MSQoL-54 MCS and PCS in our study. Notably, >40% participants in CLARIFY-MS achieved an MCID of≥5 points for the MSQoL-54 PCS and MCS. The HRQoL benefits of CladT observed in the CLARIFY-MS study confirm and expand the initial HRQoL EQ-5D and MSQoL-54 instrument findings of the CLARITY study.9

In PwMS, higher treatment satisfaction is typically linked to fewer relapses, lower disability scores and increases in HRQoL.<sup>24,25</sup> Data from the cross-sectional, observational, multicentre THEPAMS study in PwMS treated with DMTs showed that the mean SF-36 PCS

and MCS were significantly higher in those with high treatment satisfaction scores (TSQM global score  $\geq$  75) versus those being less satisfied (TSQM global score  $\leq$  75; all p < 0.001).<sup>24</sup> The current analysis allowed us to assess treatment satisfaction over a longer period after the full course of CladT treatment. The high treatment satisfaction reported in the pre-planned interim analysis of the CLARIFY-MS data at Month  $6^{10}$  was maintained over 2 years, which may have been linked to the overall improvements in QoL.

The MSQoL-54 subscale data from CLARIFY-MS show that CladT acts on multiple individual domains of HRQoL to bring about holistic improvements in overall QoL of people with highly active RMS. Hence, the participants experienced improvements across multiple physical health domains, including physical function, limitations due to physical problems, pain, energy levels, social function and health perception. Similarly, improvements in role limitations due to emotional problems, emotional well-being, cognitive function and health distress domains contributed to the overall improvement in mental health.

#### Study limitations

As CLARIFY-MS was a single-arm study, there was no control group to compare with the treated group. Results for each timepoint were compared to baseline values, wherever applicable. As this was an openlabel study, the participants and investigators possessed prior knowledge regarding the study treatment, which may have influenced certain responses of participants to questions in the MSQoL-54 instrument and TSQM (version 1.4), and observations made by the investigators.

# Conclusions

CladT treatment significantly improved the MSQoL-54 PCS and MCS with a substantial proportion of participants achieving clinically relevant improvements in HRQoL over 2 years. The ARRs and EDSS data in this study were in accordance with the findings of randomised controlled trials in the CladT clinical development programme. No new safety signals impacting the established benefit-to-risk profile of CladT in people with highly active RMS were observed. CladT efficacy in QoL, relapse rates and EDSS scores demonstrates its multidimensional effects in MS treatment.

#### Acknowledgements

The authors thank the participants and their families, investigators, co-investigators and the study teams at each of the participating centres and at Merck KGaA,

Darmstadt, Germany. Medical writing assistance was provided by Pritorthi Bhattacharjee of Merck Specialties Pvt. Ltd., Bengaluru, India, an affiliate of Merck KGaA. Trial Registry Details: URL: https://clinicaltrials.gov/ct2/show/NCT03369665; ClinicalTrials.gov Identifier: NCT03369665.

#### **Declaration of Conflicting Interests**

The author(s) declared the following potential conflicts of interest with respect to the research, authorship and/or publication of this article: B.B. has received consultancy fees, speaker fees, research grants (non-personal) or honoraria from Biogen, Celgene (Bristol Myers Squibb (BMS)), Merck, Novartis, Roche and Sanofi. A.S. has served on advisory boards for Merck, Novartis and Sanofi, and has been invited to speak on behalf of Almirall, Biogen, EXCEMED, Merck and Teva. J.L.-S. has accepted travel compensation from Biogen, Merck and Novartis; her institution receives the honoraria for talks and advisory board commitment, and research grants from Biogen, Celgene (BMS), Merck, Novartis, Roche, Sanofi and Teva. F.P. has received research grants from Janssen, Merck and Sanofi, and fees for serving as a member of the data monitoring committee (DMC) in clinical trials with Lundbeck, Chugai and Roche, and preparation of witness statement for Novartis. D.L. has participated in speaker bureau for Almirall, Bayer, Biogen, BMS, Merck, Novartis, Roche, Sanofi and Teva; has received consultancy fees from Bayer, Biogen, BMS, Merck, Novartis and Teva; and has received research grants from Bayer, Biogen, Merck and Novartis. R.H. has received institutional research grants and fees for lectures and advisory boards from Biogen, Merck and Sanofi. K.S. has received honoraria for speaking, consulting and serving for advisory boards for Biogen, Celgene (BMS), Merck, Novartis, Roche and TG Therapeutics. F.Pa. has served on scientific Advisory Boards for Almirall, Bayer, Biogen, Celgene (BMS), Merck, Novartis, Roche, Sanofi and Teva; he also received speaker honoraria from the same companies and non-personal research grants for his department from Biogen, Merck, Novartis and Sanofi. L.B. has received honoraria, travel expenses, speaker fees and advisory fees from Almirall, Bayer, Celgene (BMS), Biogen, Merck, Novartis, Roche, Sanofi and Teva. E.M.M. has received honoraria for participating as primary investigator in clinical trials from Actelion (Janssen/J&J), Merck, Novartis and Teva. N.A., A.Sm., A.N. and B.K. are employees of Merck Healthcare KGaA, Darmstadt, Germany. X.M. has received speaking honoraria and travel expenses for participation in scientific meetings, has been a steering committee member of clinical trials

or participated in advisory boards of clinical trials in the past years with AbbVie, Actelion, Alexion, Biogen, BMS/Celgene, EMD Serono Research & Development Institute, Inc., Billerica, MA, USA, an affiliate of Merck KGaA, Genzyme, Hoffmann-La Roche, Immunic, Janssen Pharmaceuticals, MedDay, Merck, Mylan, NervGen, Novartis, Sandoz, Sanofi-Genzyme, Teva Pharmaceutical, TG Therapeutics, EXCEMED, MSIF and NMSS. E.K.H. has received honoraria/research support from Actelion (Janssen/ J&J), Biogen, Celgene (BMS), Merck, Novartis, Roche, Sanofi and Teva; has served on advisory boards for Actelion (Janssen/J&J), Biogen, Celgene (BMS), Merck, Novartis, Roche and Sanofi; has been supported by the Czech Ministry of Education – project Cooperatio LF1, research area Neuroscience and the project National Institute for Neurological Research (Programme EXCELES, ID project No LX22NPO5107) - funded by the European Union-Next Generation EU.

#### **Funding**

This work was supported by Merck (CrossRef Funder ID: 10.13039/100009945).

# **Ethical Approval**

The study was conducted in accordance with the International Conference on Harmonisation Guidelines for Good Clinical Practice and the principles of the Declaration of Helsinki. The Institutional Review Board or ethics committee for each trial site approved the protocol.

# **Consent to Participate**

Written informed consent was obtained from all participants before initiating any study-related procedures.

## **ORCID iDs**

Bruno Brochet https://orcid.org/0000-0003-3824-2796

Alessandra Solari https://orcid.org/0000-0001-9930-7579

Fredrik Piehl https://orcid.org/0000-0001-8329-5219

Francesco Patti https://orcid.org/0000-0002-6923-0846

# **Supplemental Material**

Supplemental material for this article is available online.

#### **Data Availability Statement**

Any requests for data by qualified scientific and medical researchers for legitimate research purposes will

be subject to Merck's Data Sharing Policy. All requests should be submitted in writing to Merck's data sharing portal https://www.merckgroup.com/en/research/our-approach-to-research-and-development/healthcare/clinical-trials/commitment-responsible-data-sharing.html. When Merck has a co-research, co-development, or co-marketing or co-promotion agreement, or when the product has been out-licensed, the responsibility for disclosure might be dependent on the agreement between parties. Under these circumstances, Merck will endeavour to gain agreement to share data in response to requests.

#### References

- Diaz C, Zarco LA and Rivera DM. Highly active multiple sclerosis: An update. *Mult Scler Relat Disord* 2019; 30: 215–224.
- Berrigan LI, Fisk JD, Patten SB, et al. Health-related quality of life in multiple sclerosis: Direct and indirect effects of comorbidity. *Neurology* 2016; 86: 1417–1424.
- 3. Jones E, Pike J, Marshall T, et al. Quantifying the relationship between increased disability and health care resource utilization, quality of life, work productivity, health care costs in patients with multiple sclerosis in the US. *BMC Health Serv Res* 2016; 16: 294.
- 4. Giovannoni G, Comi G, Cook S, et al. A placebocontrolled trial of oral cladribine for relapsing multiple sclerosis. *N Engl J Med* 2010; 362: 416–426.
- He A, Merkel B, Brown JWL, et al. Timing of high-efficacy therapy for multiple sclerosis: A retrospective observational cohort study. *Lancet Neurol* 2020; 19(4): 307–316.
- 6. Leist TP, Comi G, Cree BA, et al. Effect of oral cladribine on time to conversion to clinically definite multiple sclerosis in patients with a first demyelinating event (ORACLE MS): A phase 3 randomised trial. *Lancet Neurol* 2014; 13(3): 257–267.
- MAVENCLAD® (Cladribine tablets; summary of product characteristics). Amsterdam: Merck Europe B.V, 2022.
- Giovannoni G, Soelberg Sorensen P, Cook S, et al. Safety and efficacy of cladribine tablets in patients with relapsing-remitting multiple sclerosis: Results from the randomized extension trial of the CLARITY study. *Mult Scler* 2018; 24(12): 1594–1604.
- Afolabi D, Albor C, Zalewski L, et al. Positive impact of cladribine on quality of life in people with relapsing multiple sclerosis. *Mult Scler* 2018; 24(11): 1461–1468.

- Brochet B, Hupperts R, Langdon D, et al. Treatment satisfaction, safety, and tolerability of cladribine tablets in patients with highly active relapsing multiple sclerosis: CLARIFY-MS study 6-month interim analysis. *Mult Scler Relat Disord* 2022; 57: 103385.
- Jongen PJ. Health-related quality of life in patients with multiple sclerosis: Impact of disease-modifying drugs. CNS Drugs 2017; 31: 585–602.
- 12. U.S. Department of Health and Human Services. Common Terminology Criteria for Adverse Events (CTCAE), version 5.0, https://ctep.cancer.gov/protocoldevelopment/electronic\_applications/docs/CTCAE\_v5\_Quick\_Reference\_8.5x11.pdf (2017, accessed 8 September 2023).
- FDA-NIH Biomarker Working Group. BEST (Biomarkers, EndpointS, and other Tools) Resource, https://www.ncbi.nlm.nih.gov/books/NBK338448/ (2018, accessed 8 September 2023).
- 14. Damman OC, Jani A, de Jong BA, et al. The use of PROMs and shared decision-making in medical encounters with patients: An opportunity to deliver value-based health care to patients. *J Eval Clin Pract* 2020; 26(2): 524–540.
- Glanz BI, Zurawski J, Gonzalez CT, et al. Comparison of health-related quality of life across treatment groups in individuals with multiple sclerosis. *Mult Scler Relat Disord* 2020; 40: 101944.
- 16. Calkwood J, Cree B, Crayton H, et al. Impact of a switch to fingolimod versus staying on glatiramer acetate or beta interferons on patient- and physicianreported outcomes in relapsing multiple sclerosis: Post hoc analyses of the EPOC trial. *BMC Neurol* 2014; 14: 220.
- 17. Fox E, Edwards K, Burch G, et al. Outcomes of switching directly to oral fingolimod from injectable therapies: Results of the randomized, open-label, multicenter, evaluate patient out-comes (EPOC)

- study in relapsing multiple sclerosis. *Mult Scler Relat Disord* 2014; 3: 607–619.
- 18. Arroyo González R, Kita M, Crayton H, et al. Alemtuzumab improves quality-of-life outcomes compared with subcutaneous interferon beta-1a in patients with active relapsing-remitting multiple sclerosis. *Mult Scler* 2017; 23(10): 1367–1376.
- Hauser SL, Bar-Or A, Comi G, et al. Ocrelizumab versus interferon beta-1a in relapsing multiple sclerosis. N Engl J Med 2017; 376: 221–234.
- Coretti S, Ruggeri M and McNamee P. The minimum clinically important difference for EQ5D index: A critical review. Expert Rev Pharmacoecon Outcomes Res 2014; 14(2): 221–233.
- King MT. A point of minimal important difference (MID): A critique of terminology and methods. *Expert Rev Pharmacoecon Outcomes Res* 2011; 11(2): 171–184.
- Newsome SD, Guo S, Altincatal A, et al. Impact of peginterferon beta-1a and disease factors on quality of life in multiple sclerosis. *Mult Scler Relat Disord* 2015; 4(4): 350–357.
- 23. Norman GR, Sloan JA and Wyrwich KW. Interpretation of changes in health-related quality of life: The remarkable universality of half a standard deviation. *Med Care* 2003; 41(5): 582–592.
- 24. Haase R, Kullmann JS and Ziemssen T. Therapy satisfaction and adherence in patients with relapsing–remitting multiple sclerosis: The THEPA-MS survey. *Ther Adv Neurol Disord* 2016; 9(4): 250–263.
- Schriefer D, Haase R, Kullmann JS, et al. Healthrelated quality of life and the relationship to treatment satisfaction in patients with multiple sclerosis: Insights from a large observational study. *Patient Prefer Adherence* 2020; 14: 869–880.

Visit SAGE journals online journals.sagepub.com/ home/msj

