



OPEN ACCESS

SHORT COMMUNICATION

Xiphinema index-resistant grapevine materials derived from muscadine are also resistant to a population of X. diversicaudatum

Mohamed Youssef Banora^{1,2,5}, Roger Voisin^{2,6}, Van Chung Nguyen^{2,7}, Ulysse Portier², Carla Bernabo², Cyril Van Ghelder², Maria Das Dores-Lafargue³, Jean-Pascal Tandonnet³, Gérard Demangeat⁴, Nathalie Ollat³ and Daniel Esmenjaud^{2*}

¹ Ain Shams University, Faculty of Agriculture, Department of Plant Pathology, P.O. Box 68, 11241 Hadayek Shoubra, Cairo, Egypt

² INRÁE, Université Côte d'Azur, CNRS, ISA, 06903 Sophia Antipolis, France

³ Univ. Bordeaux, Bordeaux Sciences Agro, INRAE, ISVV, EGFV, 33882 Villenave d'Ornon, France

⁴ INRAE, Université de Strasbourg, UMR SVQV, 68000, Colmar, France

⁵ Current address: University of Jeddah, , College of Science and Arts at Khulis, Department of Biology, Jeddah, Saudi Arabia.

⁶ Current address: 327, chemin du Petit Four, 06600 Antibes, France

⁷Current address: Plant Pathology Division, Plant Protection Research Institute (PPRI), Hanoï, Vietnam

ABSTRACT

Grapevine is severely affected by two major nepoviruses that cause grapevine degeneration: the grapevine fanleaf virus (GFLV) and the arabis mosaic virus (ArMV), specifically transmitted by the dagger nematodes Xiphinema index and X. diversicaudatum, respectively. While natural resistance to X. index has been shown to be a promising alternative for controlling X. index and GFLV transmission, the resistance interaction between X. diversicaudatum and grapevine has not yet been documented. In the present study, we evaluated the host suitability to X. diversicaudatum in materials previously characterised for their resistance to X. index. Two X. index-resistant accessions VRH8771 (F1 hybrid) and Nemadex Alain Bouquet (BC1 hybrid) derived from muscadine, together with the X. index-susceptible reference accession V. vinifera cv. Cabernet-Sauvignon and the X. index-resistant reference accession V. riparia '10128', were challenged with a X. diversicaudatum population obtained from woody host plants and a reference isolate of X. index. The reproduction factors of X. diversicaudatum and its numbers per gram of roots paralleled those of X. index, showing a resistance interaction to the population of the former species and suggesting that resistance determinants to both nematode vectors might be the same or linked. Nevertheless, these two criteria illustrated a poorer host suitability of grapevine materials to this X. diversicaudatum population than to X. index.

KEYWORDS: Muscadinia rotundifolia, host suitability, plant-nematode interaction, plant resistance

**correspondence:* daniel.esmenjaud@inrae.fr

Associate editor: Annette Reineke

اگا

Received: 25 March 2022 Accepted: 21 September 2022 Published: 2 November 2022



This article is published under the **Creative Commons licence** (CC BY 4.0).

Use of all or part of the content of this article must mention the authors, the year of publication, the title, the name of the journal, the volume, the pages and the DOI in compliance with the information given above.

INTRODUCTION

Grapevine is severely affected worldwide by two major nepoviruses that cause grapevine degeneration: the grapevine fanleaf virus (GFLV) and the arabis mosaic virus (ArMV), which are specifically transmitted by the nematodes Xiphinema index and X. diversicaudatum, respectively (Hewitt et al., 1958; Hooper, 1974; Pitcher et al., 1974; Taylor and Brown, 1997; Esmenjaud, 2008). Both closely related Xiphinema nematode vectors are migratory ectoparasitic species that live in the soil and transmit viral particles when feeding on plant root tips. Xiphinema index is a meiotic parthenogenetic species with very rare males (Nguyen et al., 2020) and rare cognate sexual reproduction events (Villate et al., 2010; Nguyen et al., 2021), while X. diversicaudatum reproduces sexually with female and male stages found in equivalent numbers in the soil (Pitcher et al., 1974). In contrast to X. index, which has a distribution area matching the worldwide distribution of its major host, grapevine (Nguyen et al., 2019), X. diversicaudatum has a wider host range (Thomas, 1970), including woody species of which many plants belong to the Rosaceae family, as well as annual crops and weeds (Pitcher et al., 1974). Even though its natural distribution is more northern than that of the native X. index, X. diversicaudatum has been presumably disseminated worldwide from Europe with clonally propagated crops, such as strawberry and rose (Pitcher et al., 1974; Winfield, 1974). Strawberry and raspberry are good hosts that are frequently attacked in Northern European countries, such as England (Cotten, 1977), Scotland (Thomas, 1969; Thomas, 1970) and Ireland (Staunton and Moore, 1967). Based on data obtained in Spain in the wild, X. diversicaudatum is considered to be a typically-Atlantic native species (Navas et al., 1988). Grapevine also acts as a X. diversicaudatum host to which it can transmit ArMV particles and induce fanleaf degeneration with fanleaf-type symptoms, such as leaf deformation and discoloration, shortened internodes and abnormal branching. ArMV can greatly reduce grape yield by causing poor berry set and yield reductions by up to 77 % (Rudel, 1985; Legin et al., 1993).

The control of these ectoparasitic nematode vectors used to rely on highly toxic nematicides that are becoming banned in an increasing number of countries; therefore, environmentally friendly alternatives for the control of the vector nematode and/or the virus are urgently needed (Fuchs and Lemaire, 2017; Claverie et al., 2022). Among these alternatives, planting fallow crops between two successive grapevine plantings and ensuring natural rootstock resistance to the vector are promising methods, as they help reduce nematode numbers and the correlative viral dissemination in the vineyard. The search for resistance to the nematode X. index has been ongoing in France and the U.S. since the 1970's. Resistance (R) has been discovered in accessions of several Vitis species, notably in Vitis arizonica (Van Zyl et al., 2014), but the highest R levels have been revealed in muscadine grape (Muscadinia rotundifolia) (Esmenjaud and Bouquet, 2009; Ollat et al., 2016). In particular, resistance has been studied in France in plant materials derived from the muscadine source NC184-4: these are the F1 accession 'VRH8771' (named 8771) and the BC1 accession 'Nemadex Alain Bouquet' (named NAB) (Esmenjaud *et al.*, 2010; Nguyen *et al.*, 2020). Both accessions have drastically decreased nematode numbers under controlled conditions. The accession NAB, registered as a *X. index*-resistant rootstock, has also been shown to significantly delay GFLV in the vineyard (Ollat *et al.*, 2011; Nguyen, 2018).

In contrast to X. index, the host suitability of different grapevine accessions to X. diversicaudatum has never been studied and no resistance to this species has yet been reported. Indeed, resistance experiments with X. index have benefitted from its ease of multiplication on fig as a substitution host, but such a favourable host for the production of high numbers of X. diversicaudatum is currently lacking. Here, we used a X. diversicaudatum population multiplied on plum plants to evaluate the host suitability of the two X. index-resistant accessions 8771 and NAB derived from muscadine, together with a X. index-susceptible reference accession V. vinifera cv. Cabernet-Sauvignon and a X. index-resistant reference accession V. riparia '10128'. We showed that the multiplication and densities of X. diversicaudatum paralleled those of X. index. Moreover, numbers of X. diversicaudatum were lower than those of X. index, illustrating that grapevine is a poor host, at least for the X. diversicaudatum population used.

MATERIALS AND METHODS

1. The population of *X. diversicaudatum* and the reference isolate of *X. index*

A *X. diversicaudatum* population designated 'La Valette', sampled in 1994 from a glasshouse rose crop located in La Valette-du-Var (Provence, France), was introduced to the collection of UMR ISA (INRAE, Sophia Antipolis, France) and grown on the rose accession *Rosa indica* cv. Major in a glasshouse. Its species-specific identification was performed using morphological and morphometrical characteristics (Luc and Dalmasso, 1974) confirmed by a multiplex PCR with SCAR markers (Wang *et al.*, 2003).

A *X. index* isolate that had already been developed and characterised for previous diagnostic and resistance experiments was used in the present study (Nguyen *et al.*, 2019; Nguyen *et al.*, 2020; Nguyen *et al.*, 2021). This isolate obtained from the population 'Sharekord' (Sharekord, Iran) is referred to as 'Ir-Sh' in the phylogeographical study conducted by Nguyen *et al.* (2019). Nematodes from this isolate were reared on fig plants in a glasshouse at UMR ISA as described in Wang *et al.* (2003).

2. History and multiplication of the *X. diversicaudatum* population on woody plant hosts

After its introduction in 1994, the population 'La Valette' was maintained at ISA in 5-litre rose pots (R. *indica* cv. Major) until 2002. Then soil from these pots was carefully

added to and mixed with the sterile soil of four 8-litre pots for multiplication on woody host plants: i) the rose accession 'R. indica cv. Major' (rose), ii) and iii) two full-sib brothers accessions from the plum Prunus cerasifera carrying (plum R) or lacking (plum S) the Ma gene for resistance to root-knot nematodes (Claverie et al., 2011; Duval et al., 2019), and iv) the grapevine accession 'V. rupestris cv. du Lot' (grapevine). Plants obtained from hardwood cuttings were grown for three years (2003-2006) before the evaluation of nematode numbers in the soil. A representative sample (2 litres) was recovered from the total soil content of each pot and nematode extraction was performed using the elutriation method adapted from Oostenbrink (Verschoor and de Goede, 2000). Numbers were lowest on the grapevine, intermediate on the rose and highest on the two plum accessions (equivalent numbers) (Table S1). Consequently, the soil from the two pots of plum, the most suitable host, was used for the production of nematodes in two 20-litre containers, in each of which a new plum plant was planted. Those two plum plants were grown and maintained as a reservoir of soil inoculum for a preliminary experiment and for the experiment reported here.

3. Grapevine accessions

We evaluated four accessions with different host suitabilities to *X. index.* These comprised two muscadine-derived accessions (Figure 1): i) 'VRH 8771' (named 8771), the resistant F1 accession (*V. vinifera* x *M. rotundifolia* cv. NC184-4), and ii) 'Némadex Alain Bouquet' (named NAB), the resistant BC1 accession [F1 hybrid VRH 8773 x (*V. berlandieri* x *V. rupestris* cv. 140 Ru)]. The other two accessions were: iii) 'Cabernet-Sauvignon' (named CS), the susceptible reference accession (*V. vinifera* cv. Cabernet-Sauvignon) (Nguyen *et al.*, 2020), and iv) *V. riparia* '10128' (named Rip10128), a resistant accession used as a pure *Vitis* reference. In accession 8771, resistance to *X. index* is controlled by three independent QTLs designated *XiR2*, *XiR3* and *XiR4* (Rubio *et al.*, 2020).

4. Experimental design and nematode inoculation in the resistance experiment

Hardwood cuttings (two nodes) of the four accessions were sampled in February 2021 from dormant grapevine mother plants in the repository at UMR EGFV (INRAE, Villenave d'Ornon, France). The cuttings were rooted individually without hormones in 150-ml cells filled with a fine-sand substrate. The plants were transferred to UMR ISA (Sophia Antipolis) and re-potted individually in 2-litre containers in early May. For *X. diversicaudatum*, there were 7 replicates of CS, NAB and 8771 and 5 replicates of Rip10128. For *X. index*, there were 5 replicates of all accessions. Pots from each nematode species were placed on adjacent benches separated by splash screens and distributed in randomised experimental designs.

The plants were left to grow for 6 weeks until inoculation in mid-June. The duration of the experiment was 6.5 months between inoculation and harvest. The pots were drip-irrigated daily, and the air temperature was regulated to reach a maximum of 30 °C. The inoculum levels were 300 individuals per plant for X. diversicaudatum, and 750 individuals per plant for X. index. In a preliminary experiment (3 replicates) with 250 X. diversicaudatum individuals per plant and 3 months between inoculation and harvest, the 'reproduction factor' (RF = ratio between final and initial total numbers) of X. diversicaudatum was estimated as 1.29 for the X. index susceptible accession CS, and as 0.06 and 0.17 for the X. index-resistant accessions 8771 and NAB, respectively. The retained period of 6.5 months was based on the hypothesis that the life cycle length of X. diversicaudatum under controlled conditions is equivalent to that of X. index; i.e., 2 to 3 months (from our experience and from Cohn and Mordechai (1969) and Wyss (2014)), which corresponds to approx. 2-3 cycles in our experiment. The inoculum level of 300 X. diversicaudatum individuals per plant - which was equivalent to that of our preliminary experiment - was also expected to prevent intraspecific competition, given that the actively growing plants re-potted 6 weeks previously had a high rootlet density resulting in appropriate nematode dispersal from the inoculation date. The 750 individuals of

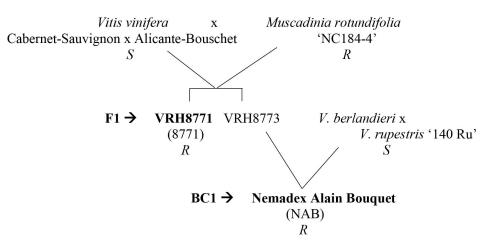


FIGURE 1. Pedigree of the two muscadine-derived accessions (in bold) used in the study. R = resistant to X. index, S = susceptible to X. index.

X. index inoculated per plant correspond to the level that has been classically used in previous studies on resistance genetics with this nematode species (Rubio *et al.*, 2020).

For *X. diversicaudatum*, the inoculation was performed using soil sampled from plum containers. The sampled soil was carefully mixed and nematode numbers from three 2-litre aliquots were extracted by elutriation (Verschoor and de Goede, 2000) and evaluated. For *X. index*, the same procedure was performed in parallel using soil from fig containers. Considering the mean nematode density evaluated for each species, soil amounts were diluted as needed to obtain the appropriate number of nematodes in 150 ml of soil per plant. Soil was added to the surface of each pot. Light irrigation without water basal leaking was then performed.

5. Criteria of resistance evaluation

At harvest date, the aerial part of each plant was cut at the collar and each container was hermitically placed into a double plastic bag and transferred to a climatic chamber at 6 °C until soil nematode extraction. The extractions were performed sequentially; i.e., one replicate after another. Total nematode numbers (from all the developmental stages) were taken into account and evaluated from the entire 2-litre soil volume of each container. The fresh root weight of each plant was also recorded. Resistance was evaluated using the criterion 'reproduction factor' (RF) of the nematode (Esmenjaud et al., 2010; Fourie et al., 2010). The RF of each accession was the mean value of all its replicates. Accessions were classified as resistant (R) when their RF was < 1 and susceptible (S) when their RF was ≥ 1 . The 'number of nematodes per gram of roots' (Number/g) was also calculated as a complementary criterion for resistance evaluation.

6. Statistical analysis of the data

The rating criteria analysed were RF and Number/g. In the first step, data from the plants inoculated with X. diversicaudatum and X. index were considered together. A two-factor ANOVA was carried out on data from combinations of the factors 'accession' and 'nematode species' using XLSTAT software (version 2014.5.03; Addinsoft, Paris, France). F values and probabilities Pr > F for each factor are reported in Supplementary data (see Results section). A multiple comparison analysis was performed on the data using the Fisher LSD multiple range test at $P \le 0.05$. Next, the four accessions were analysed separately for X. diversicaudatum and X. index using a single-factor ANOVA completed by the multiple-comparison analysis and the Fisher LSD multiple range test at $P \le 0.05$. Finally, for each grapevine accession, we analysed the differences in the reproduction factor of each species using a t test (Student) at $P \le 0.05$ (XLSTAT software).

RESULTS

We first considered altogether the RF and Number/g criteria for the population of X. *diversicaudatum* and the isolate of X.

index on the four accessions 8771, NAB, Rip10128 and CS. The overall synthesis of ANOVA data showed that each of the 'nematode' and 'accession' factors had a highly significant effect on both criteria (Tables S2AB and S3AB). When all the data were taken together, there were overall differences in RF values between X. diversicaudatum and X. index, with the former species reproducing significantly less than the latter (Table S2C). From the same mixed set of data, there were also differences between the two nematodes in terms of Number/g, with significantly lower nematode densities in X. diversicaudatum than in X. index - a result that was to be expected, given the lower inoculum number for the former species than for the latter species (Table S3C). Furthermore, with all data taken as a whole, the accession CS had significantly higher RF and Number/g values than those of 8771, NAB and Rip10128. Overall, neither of the criteria in 8771, NAB and Rip10128 were significantly different (Tables S2C and S3C).

We then considered the two nematode species separately in a more detailed analysis (Tables S4 and S5). RFs of the nematode X. diversicaudatum were 0.18, 0.36 and 0.46 in the resistant accessions 8771, Rip10128 and NAB, respectively, and they reached 1.49 in the susceptible accession CS. Differences between CS and the other accessions were highly significant (Figure 2A and Table S4A). For the 'Number/g' criterion, all four accessions were classified in the same order as for the 'RF' criterion, even though the value for NAB was intermediate and no longer significantly different from 8771 and Rip10128 on the one hand, and CS on the other (Figure 3A and Table S4B). As expected for X. index (Esmenjaud et al., 2010; Nguyen et al. 2020), RFs were low and equivalent in accessions 8771 (0.36), NAB (0.54) and Rip10128 (0.69) and high in the CS accession (7.03). Differences between CS and the other accessions were highly significant (Figure 2B and Table S5A). Nematode densities (Number/g) of X. diversicaudatum were also lower (highly significant differences) than in accession CS and non-significantly different between the three resistant accessions (Figure 3B and Table S5B). Thus, RFs of X. diversicaudatum in the three X. index-resistant accessions remained under the threshold of 1, which indicates that they are all resistant to the population used in our study. The X. index-susceptible CS accession, with an RF above 1, is also susceptible to X. diversicaudatum.

We finally compared the reproduction factors and the nematode numbers per gram of roots between the two nematode species in each accession (Table 1). For the RF criterion, the *t* test showed that differences were highly significant in CS and Rip10128, and significant in NAB and 8771. For the criterion Number/g, the two nematode species had also highly significant differences in CS and Rip10128 and a significant difference in 8771. In NAB, the number of individuals per gram of roots for *X. diversicaudatum* was lower than for *X. index*, but the difference was non-significant.



B X. index

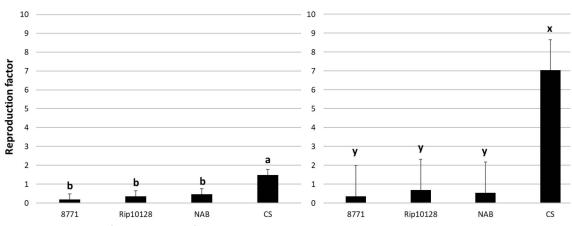


FIGURE 2. Reproduction factors (RFs) of *X. diversicaudatum* (A) and *X. index* (B) in the F1 accession 8771, the BC1 accession NAB, the *X. index* susceptible control accession CS and the *X. index* resistant control accession Rip10128. Data are means (\pm SE) of 7 replicates (8771, NAB and CS) and 5 replicates (Rip10128) for *X. diversicaudatum* and of 5 replicates (all accessions) for *X. index*. Bars with different letters significantly differ according to the Fisher LSD test ($P \le 0.05$).

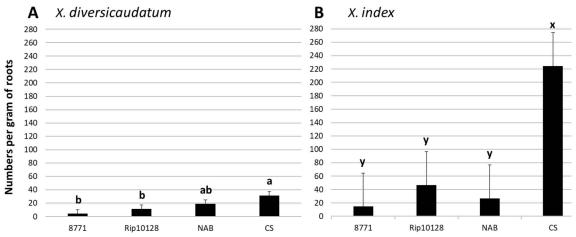


FIGURE 3. Number of nematodes per gram of roots (Number/g) for *X. diversicaudatum* (A) and *X. index* (B) in the F1 accession 8771, the BC1 accession NAB, the X. index susceptible control accession CS and the *X. index* resistant control accession Rip10128. Data are means (\pm SE) of 7 replicates (8771, NAB and CS) and 5 replicates (Rip10128) for *X. diversicaudatum* and of 5 replicates (all accessions) for *X. index*. Bars with different letters significantly differ according to the Fisher LSD test (P \leq 0.05).

DISCUSSION

In our experiments, we inoculated the plants using nematode-infected soil rather than a suspension of previously extracted nematodes. This is because when working with *X. index* we have found that nematodes survive and reproduce better using the former method, presumably because they are not subject to the stress of the extraction, storage and dilution steps preceding inoculation; we therefore hypothesised that this is also the case for *X. diversicaudatum*. This protocol is also used to evaluate the transmission efficiency of GFLV variants (Marmonier *et al.*, 2010; Schellenberger *et al.*, 2010; Andret-Link *et al.*, 2017) or to evaluate plant resistance to GFLV infection (Hemmer *et al.*, 2018; Djennane *et al.*, 2021). Interestingly,

with this inoculation method, our results have provided the first data illustrating different host suitabilities to *X. diversicaudatum* amongst grapevine accessions. However, the alternative option of suspending nematodes in water should also be evaluated in the future, because it could allow the number of nematodes used for inoculation to be better controlled and modulated. While numerous studies have relied on natural resistance to *X. index* in grapevine, our work has shown for the first time the existence of resistant grapevine materials to *X. diversicaudatum*. We have illustrated that the *X. index*-resistant accessions, 8771, NAB and Rip10128, are also resistant to at least the population of *X. diversicaudatum* used in our experiment. It is highly plausible that this resistance to *X. diversicaudatum*, in particular for the muscadine-derived F1 and BC1

	CS	NAB	8771	Rip10128
RF	0.003**	0.046*	0.015*	0.000**
Number/g	0.004**	0.374 NS	0.022*	0.006**

TABLE 1. P-values from t tests (Student) for comparison of the reproduction factor (RF) and the number per gram of roots (Number/g) of *X. diversicaudatum* and *X. index* in each accession

** Significant at $P \le 0.01$; * Significant at $P \le 0.05$; NS Non-significant.

materials tested, is associated with a mechanism similar to the hypersensitive-like response induced by *X. index* (Esmenjaud and Banora, unpublished data). As in *X. index*/ GFLV, lower numbers of *X. diversicaudatum* would likely result in less ArMV transmission to grapevine.

RF values have been shown to be inversely related to the initial number of individuals for root-knot nematodes Meloidogyne spp. (Fourie et al., 2010; Lopez-Gomez and Verdejo-Lucas, 2017) and this is likely the same for dagger nematodes Xiphinema spp. Even though we did not apply several inoculum levels per nematode species to monitor the evolution of the RF values in our materials, we can hypothesise that those applied were low enough to prevent intraspecific competition, a major factor in the resistance relationship. Having the same inoculum level for both species would have been preferable, even though the biology of both species is different (with contrasting reproduction modes). Nevertheless, as the inoculum was higher for X. index than for X. diversicaudatum (750 versus 300 individuals/pot), we would have observed even higher X. index RFs, if the grapevine materials had received the same number of this nematode as X. diversicaudatum. Consequently, the X. index RF was certainly underestimated in our study and grapevine has undoubtedly a better host suitability for X. index than for X. diversicaudatum

Nevertheless, our results regarding the natural resistance of grapevine materials were obtained with the population 'La Valette', a population initially sampled from rose. We do not know whether 'La Valette' is representative of the behaviour of the X. diversicaudatum species taken as a whole or whether an intraspecific variability exists among populations for resistance. The sexually-reproducing species X. diversicaudatum is more polymorphic than the mainly parthenogenetic species X. index (Villate, 2008; Villate et al., 2010; Nguyen, 2018; Nguyen et al., 2021); thus we cannot exclude the fact that another population would behave differently. As reported in our Material and methods section, the multiplication of inoculum by three woody hosts all sensitive to ArMV inoculation by X. diversicaudatum (Thomas, 1970) suggested that plum has a better host suitability to 'La Valette' than rose and grapevine (Table S1). The availability of a population detected in high numbers from a grapevine plot and expected to express a better adaptation to/reproduction in this plant (i.e., with a higher aggressiveness than 'La Valette') would help increase knowledge about the putative population-specificity of resistance.

A non-population-specific resistance would open the way to the study of the genetics of resistance to X. diversicaudatum in grapevine. It is plausible that the resistance factors controlling X. index in the muscadine source used here (Rubio et al., 2020) also act on X. diversicaudatum. As ArMV is often found together with GFLV in the grapevine plots, a common genetic determinism to X. diversicaudatum and X. index would facilitate the control of both nematodes and their respective transmitted viruses. This could provide additional support for the creation of multi-vector nematoderesistant rootstocks. Major resistance genes have been identified in another economically important nematode genus, the root-knot nematodes (RKNs) Meloidogyne spp.; these genes are used to control a more or less wide spectrum of RKN species in annual crops, such as tomato (Williamson, 1998) and pepper (Djian-Caporalino et al., 2001), and in perennial crops (Saucet et al., 2016; Duval et al., 2019), such as V. cinerea (Smith et al., 2018), plum (Claverie et al., 2011), peach (Duval et al., 2014) and almond (Van Ghelder et al., 2018).

By using a X. diversicaudatum population from grapevine with a better reproduction it would also be possible to obtain more reliable results when working on the ArMV transmission in this crop, given that the efficiency of the viral transmission has been shown to depend on the original host plant of the nematode vector (Brown, 1986a; Brown, 1986b; Brown and Trudgill, 1983; Taylor and Brown, 1997). Even though grapevine appears to be a poor host for X. diversicaudatum, the vectored ArMV has a high detrimental impact on this crop (Rudel, 1985; Legin et al., 1993). This impact may be partly due to the long survival of X. diversicaudatum in the soil (McNamara, 1980), as well as to its cognate and possibly long ArMV retention time. Actually, it is probable that this retention time is similar to the one of X. index, which retains GFLV for more than four years (Demangeat et al., 2005).

CONCLUSION

Our study allowed to get the first data regarding the host suitability of different grapevine accessions to *X. diversicaudatum*. We evaluated the host suitability of *X. index*-resistant material derived from muscadine together with *X. index*-resistant and -susceptible reference accessions, to a population of *X. diversicaudatum* obtained from woody host plants. We showed that the host suitability of these materials paralleled that of *X. index*, which suggests that resistance determinants to both nematode vectors might

be the same or linked. Our results illustrated a poorer host suitability of grapevine materials to the *X. diversicaudatum* population used than to *X. index*. In order to take into account the higher diversity of *X. diversicaudatum* than *X. index*, other populations of the former species, and in particular a population obtained from grapevine, will have to be evaluated.

ACKNOWLEDGEMENTS

This study was partly funded by the contract INRAE-AgriObtentions IVD4 (RESGRAPE III: 2021-2025). Complementary funding was provided by the French Ministry of Agriculture through the CASDAR contract 'REDUNEM' (2019-2022) (CTPS Project n° C-2019-7).

REFERENCES

Andret-Link, P., Marmonier, A., Belval, L., Hleibieh, K., Ritzenthaler, C., & Demangeat, G. (2017). Ectoparasitic nematode vectors of grapevine viruses. *In: Meng, B., Martelli, G. P., Golino, D. A., Fuchs, M. (eds). Grapevine viruses: molecular biology, diagnostics and management.* Cham: Springer Switzerland, pp. 505–529. https://doi.org/10.1007/978-3-319-57706-7_25

Brown, D. J. F. (1986a). The transmission of two strains of *Arabis mosaic virus* from England by populations of *Xiphinema diversicaudatum* (Nematoda: Dorylamoidea) from ten countries. *Revue de Nématologie*, 9(1), 83-87.

Brown, D. J. F. (1986b). Transmission of virus by the progeny of crosses between *Xiphinema diversicaudatum* (Nematoda: Dorylaimoidea) from Italy and Scotland. *Revue de Nématologie*, *9*(1), 71-74.

Brown, D. J. F., & Trudgill, D. L. (1983). Differential transmissibility of *Arabis mosaic virus* and *Strawberry latent ringspot virus* by three populations of *Xiphinema diversicaudatum* (Nematoda: Dorylamoidea). *Revue de Nématologie, 6*(2), 229-238.

Claverie, M., Dirlewanger, E., Bosselut, N., Van Ghelder, C., Voisin, R., Kleinhentz, M., Lafargue, B., Abad, P., Rosso, M. N., Chalhoub, B., & Esmenjaud, D. (2011). The *Ma* gene for complete-spectrum resistance to *Meloidogyne* species in *Prunus* is a TNL with a huge repeated C-terminal post-LRR region. *Plant Physiology*, *156*(2), 779-792. https://doi.org/10.1104/pp.111.176230

Claverie, M., Esmenjaud, D., Molot, B., Noémie, E., & Yobregat, O. (2022). L'état sanitaire du sol. *In: Gaviglio, C. (ed.). Gestion des sols viticoles : enjeux, entretien, mécanisation.* Paris : France Agricole, pp. 65-83.

Cohn, E., & Mordechai, M. (1969). Investigations on the life cycles and host preference of some species of *Xiphinema* and *Longidorus* under controlled conditions. *Nematologica*, *15*, 295-302. https://doi.org/10.1163/187529269X00335

Cotten, J. (1977). Microplot studies with *Xiphinema diversicaudatum* under annual and perennial cropping regimes. *Annals of Applied Biology*, *86*(3), 442-445. https://doi.org/10.1111/j.1744-7348.1977. tb01855.x

Demangeat, G., Voisin, R., Minot, J. C., Bosselut, N., Fuchs, M., & Esmenjaud, D. (2005). Survival of *Xiphinema index* in vineyard soil and retention of *Grapevine fanleaf virus* over extended time in the absence of host plants. *Phytopathology*, *95*(10), 1151-1156. https://doi.org/10.1094/PHYTO-95-1151

Djennane, S., Prado, E., Dumas, V., Demangeat, G., Gersch, S., Alais, A., Gertz, C., Beuve, M., Lemaire, O., & Merdinoglu, D. (2021). A single resistance factor to solve vineyard degeneration due to grapevine fanleaf virus. *Communications Biology*, *4*(1). https://doi.org/10.1038/s42003-021-02164-4

Djian-Caporalino, C., Pijarowski, L., Fazari, A., Samson, M., Gaveau, L., O'Byrne, C., Lefebvre, V., Caranta, C., Palloix, A., & Abad, P. (2001). High-resolution genetic mapping of the pepper (*Capsicum annuum* L.) resistance loci *Me-3* and *Me-4* conferring heat-stable resistance to root-knot nematodes (*Meloidogyne* spp.). *Theoretical and Applied Genetics, 103*(4), 592-600. https://doi. org/10.1007/PL00002914

Duval, H., Hoerter, M., Polidori, J., Confolent, C., Masse, M., Moretti, A., Van Ghelder, C., & Esmenjaud, D. (2014). High-resolution mapping of the *RMia* gene for resistance to root-knot nematodes in peach. *Tree Genetics & Genomes, 10*(2), 297-306. https://doi.org/10.1007/s11295-013-0683-z

Duval, H., Van Ghelder, C., Portier, U., Confolent, C., Meza, P., & Esmenjaud, D. (2019). New data completing the spectrum of the *Ma, RMia,* and *RMja* genes for resistance to root-knot nematodes (*Meloidogyne* spp.) in *Prunus. Phytopathology, 109*(4), 615-622. https://doi.org/10.1094/PHYTO-05-18-0173-R

Esmenjaud, D. (2008). Les nématodes de la vigne. *In : Ravageurs de la vigne*. Bordeaux: Editions Féret, pp. 21-45.

Esmenjaud, D., & Bouquet, A. (2009). Selection and application of resistant germplasm for grapevine nematodes management. *In: Ciancio, A., Mukerji, K. G. (eds) Integrated management of fruit crops and forest nematodes.* Heidelberg: Springer Science, pp. 195-214. https://doi.org/10.1007/978-1-4020-9858-1 8

Esmenjaud, D., Van Ghelder, C., Voisin, R., Bordenave, L., Decroocq, S., Bouquet, A., & Ollat, N. (2010). Host suitability of *Vitis* and *Vitis-Muscadinia* material to the nematode *Xiphinema index* over one to four years. *American Journal of Enology and Viticulture*, *61*(1), 96-101.

Fourie, H., Mc Donald, A. H., & De Waele, D. (2010). Relationships between initial population densities of *Meloidogyne incognita* race 2 and nematode population development in terms of variable soybean resistance. *Journal of Nematology*, 42(1), 55-61.

Fuchs, M., & Lemaire, O. (2017). Novel approaches for viral disease management. *In: Meng, B., Martelli, G. P., Golino, D. A., Fuchs, M. (eds). Grapevine viruses: molecular biology, diagnostics and management.* Cham: Springer, pp. 599-621. https://doi. org/10.1007/978-3-319-57706-7 29

Hemmer, C., Djennane, S., Ackerer, L., Hleibieh, K., Marmonier, A., Gersch, S., Garcia, S., Vigne, E., Komar, V., Perrin, M., Gertz, C., Belval, L., Berthold, F., Monsion, B., Schmitt-Keichinger, C., Lemaire, O., Lorber, B., Gutierrez, C., Muyldermans, S., Demangeat, G., & Ritzenthaler, C. (2018). Nanobody-mediated resistance to Grapevine fanleaf virus in plants. *Plant Biotechnology Journal*, *16*(2), 660-671. https://doi.org/10.1111/pbi.12819

Hewitt, W. B., Raski, D. J., & Goheen, A. C. (1958). Nematode vector of soil-borne fanleaf virus of grapevines. *Phytopathology*, *48*(11), 586-595.

Hooper, D. J. (1974). Virus vector nematodes: taxonomy and general introduction. *In: Lamberti, F., Taylor, C. E., Seinhorst, J. W. (eds) Nematode vectors of plant viruses.* London and New York: Plenum Press, pp. 1-14. https://doi.org/10.1007/978-1-4684-0841-6 1

Legin, R., Bass, P., Etienne, L., & Fuchs, M. (1993). Selection of mild virus-strains of fanleaf degeneration by comparative field performance of infected grapevines. *Vitis*, *32*(2), 103-110.

Lopez-Gomez, M., & Verdejo-Lucas, S. (2017). Penetration and post-infection development of root-knot nematodes in watermelon.

Spanish Journal of Agricultural Research, 15(4). https://doi. org/10.5424/sjar/2017154-11189

Luc, M., & Dalmasso, A. (1974). A lattice for the identification of species of *Xiphinema* Cobb, 1913. *In: Lamberti, F., Taylor, C. E., Seinhorst, J. W. (eds) Nematode vectors of plant viruses*. London and New York: Plenum Press, pp. 53-70. https://doi.org/10.1007/978-1-4684-0841-6 4

Marmonier, A., Schellenberger, P., Esmenjaud, D., Schmitt-Keichinger, C., Ritzenthaler, C., Andret-Link, P., Lemaire, O., Fuchs, M., & Demangeat, G. (2010). The coat protein determines the specificity of virus transmission by *Xiphinema diversicaudatum*. *Journal of Plant Pathology*, *92*, 275-279.

McNamara, D. G. (1980). The survival of *Xiphinema diversicaudatum* in plant-free soil. *Nematologica*, *26*(2), 170-181. https://doi.org/10.1163/187529280X00062

Navas, A., Bello. A., & Arias, M. (1988). Ecology and potential distribution of *Xiphinema diversicaudatum* and *Xiphinema pachtaicum* (Nematoda, Longidoridae) in Continental Spain. *Nematologica*, *34*(3), 314-330. https://doi.org/10.1163/002825988X00170

Nguyen, V. C. (2018). Genetic diversity of the grapevine vector nematode *Xiphinema index* and application to optimize the resistance strategy. PhD, Nice (France): Université Côte d'Azur.

Nguyen, V. C., Villate, L., Gutierrez-Gutierrez, C., Castillo, P., Van Ghelder, C., Plantard, O., & Esmenjaud, D. (2019). Phylogeography of the soil-borne vector nematode *Xiphinema index* highly suggests Eastern origin and dissemination with domesticated grapevine. *Scientific Reports*, *9*(7313), 1-11. https://doi.org/10.1038/s41598-019-43812-4

Nguyen, V. C., Tandonnet, J. P., Khallouk, S., Van Ghelder, C., Portier, U., Lafargue, M., Banora, M. Y., Ollat, N., & Esmenjaud, D. (2020). Grapevine resistance to the nematode *Xiphinema index* is durable in muscadine-derived plants obtained from hardwood cuttings but not from *in vitro*. *Phytopathology*, *110*(9), 1565-1571. https://doi.org/10.1094/PHYTO-01-20-0008-R

Nguyen, V. C., Khallouk, S., Polidori, J., Truch, J., Portier, U., Lafargue, M., Tandonnet, J. P., Ollat, N., Van Ghelder, C., Banora, M. Y., & Esmenjaud, D. (2021). Evidence of sexual reproduction events in the dagger nematode *Xiphinema index* in grapevine resistance experiments under controlled conditions. *Plant Disease*, *105*, 2664-2669. https://doi.org/10.1094/PDIS-06-20-1409-RE

Ollat, N., Claverie, M., Esmenjaud, D., Demangeat, G., Jacquet, O., Lemaire, O., & Audeguin, L. (2011). Nemadex Alain Bouquet : un nouveau porte-greffe contrôlant la recontamination des vignes par la maladie du court-noué. *Phytoma- La Défense des Végétaux, 649*, 29-33.

Ollat, N., Peccoux, A., Papura, D., Esmenjaud, D., Marguerit, E., Tandonnet, J. P., Bordenave, L., Cookson, S. J., Barrieu, F., Rossdeutsch, L., Lecourt, J., Lauvergeat, V., Vivin, P., Bert, P. F., & Delrot, S. (2016). Rootstocks as a component of adaptation to environment. *In: Geros, H., Chaves, M. M., Gil, H. M., Delrot, S. (eds) Grapevine in a Changing Environment: A Molecular and Ecophysiological Perspective.* Chichester, UK: Wiley Blackwell, pp. 68-108. https://doi.org/10.1002/9781118735985.ch4

Pitcher, R. S., Siddiqi, M. R., & Brown, D. J. F. (1974). *Xiphinema diversicaudatum. In: Descriptions of Plant-parasitic Nematodes (C.I.H.).* St Albans, U.K: Commonwealth Institute of Parasitology, CABI Editions.

Rubio, B., Lalanne-Tisne, G., Voisin, R., Tandonnet, J. P., Portier, U., Van Ghelder, C., Lafargue, M., Petit, J. P., Donnart, M., Joubard, B., Bert, P. F., Papura, D., Le Cunff, L., Ollat, N., & Esmenjaud, D. (2020). Characterization of genetic determinants of the resistance to phylloxera, *Daktulosphaira vitifoliae*, and the dagger nematode

Xiphinema index from muscadine background. *BMC Plant Biology*, 20(213), 1-15. https://doi.org/10.1186/s12870-020-2310-0

Rudel, M. (1985). Grapevine damage induced by particular virusvector combinations. Proceedings of the 8th ICVG Meeting, 3-7 September 1984, Bari, Italy. *Phytopathologia Mediterranea*, 24, 183-185.

Saucet, S. B., Van Ghelder, C., Abad, P., Duval, H., & Esmenjaud, D. (2016). Resistance to root-knot nematodes *Meloidogyne* spp. in woody plants. *New Phytologist, 211*(1), 41-56. https://doi.org/10.1111/nph.13933

Schellenberger, P., Andret-Link, P., Schmitt-Keichinger, C., Bergdoll, M., Marmonier, A., Vigne, E., Lemaire, O., Fuchs, M., Demangeat, G., & Ritzenthaler, C. (2010). A stretch of 11 amino acids in the beta B-beta C loop of the coat protein of *Grapevine fanleaf virus* is essential for transmission by the nematode *Xiphinema index. Journal of Virology, 84*(16), 7924-7933. https://doi.org/10.1128/JVI.00757-10

Smith, H. M., Smith, B. P., Morales, N. B., Moskwa, S., Clingeleffer, P. R., & Thomas, M. R. (2018). SNP markers tightly linked to root knot nematode resistance in grapevine (*Vitis cinerea*) identified by a genotyping-by-sequencing approach followed by Sequenom MassARRAY validation. *Plos One, 13*(2). https://doi.org/10.1371/journal.pone.0193121

Staunton, W. P., & Moore, J. F. (1967). Occurence of *Arabis mosaic virus* and its nematode vector *Xiphinema diversicaudatum* in Ireland. *Irish Journal of Agricultural Research*, 6(1), 121-122.

Taylor, C. E., & Brown, D. J. F. (1997). *Nematode vectors of plant viruses*. Wallingford, UK: CAB International.

Thomas, P. R. (1969). Population development of *Longidorus elongatus* on strawberry in Scotland with observations on *Xiphinema diversicaudatum* in strawberry. *Nematologica*, *15*(4), 582-590. https://doi.org/10.1163/187529269X00902

Thomas, P. R. (1970). Host status of some plants for *Xiphinema diversicaudatum* (Micol.) and their susceptibility to viruses transmitted by this species. *Annals of Applied Biology*, *65*(1), 169-178. https://doi.org/10.1111/j.1744-7348.1970.tb04575.x

Van Ghelder, C., Esmenjaud, D., Callot, C., Dubois, E., Mazier, M., & Duval, H. (2018). *Ma* orthologous genes in *Prunus* spp. shed light on a noteworthy NBS-LRR cluster conferring differential resistance to root-knot nematodes. *Frontiers in Plant Science*, *9*, 14. https://doi.org/10.3389/fpls.2018.01269

Van Zyl, S., Vivier, M. A., Riaz, S., & Walker, M. A. (2014). The genetic mapping of *Xiphinema index* resistance derived from *Vitis arizonica. Acta Horticulturae, 1046*, 165-168. https://doi. org/10.17660/ActaHortic.2014.1046.21

Verschoor, B. C., & de Goede, R. G. M. (2000). The nematode extraction efficiency of the Oostenbrink elutriator-cottonwool filter method with special reference to nematode body size and life strategy. *Nematology*, *2*(3), 325-342. https://doi. org/10.1163/156854100509204

Villate, L. (2008). Origin, variability and management of populatins of *Xiphinema index*, the nematode vector of *Grapevine fanleaf virus* (GFLV). PhD, Rennes (France): Agrocampus.

Villate, L., Esmenjaud, D., Van Helden, M., Stoeckel, S., & Plantard, O. (2010). Genetic signature of amphimixis allows for the detection and fine scale localization of sexual reproduction events in a mainly parthenogenetic nematode. *Molecular Ecology, 19*(5), 856-873. https://doi.org/10.1111/j.1365-294X.2009.04511.x

Wang, X. R., Bosselut, N., Castagnone, C., Voisin, R., Abad. P., & Esmenjaud, D. (2003). Multiplex polymerase chain reaction identification of single individuals of the longidorid nematodes *Xiphinema index, X. diversicaudatum, X. vuittenezi,* and *X. italiae*

using specific primers from ribosomal genes. *Phytopathology*, 93(2), 160-166. https://doi.org/10.1094/PHYTO.2003.93.2.160

Williamson, V. M. (1998). Root-knot nematode resistance genes in tomato and their potential for future use. *Annual Review of Phytopathology*, 36, 277-293. https://doi.org/10.1146/annurev. phyto.36.1.277

Winfield, A. L. (1974). Observations on occurrence, pathogenicity and control of *Pratylenchus vulnus, Pratylenchus thornei* and

Xiphinema diversicaudatum in glasshouse roses. *Annals of Applied Biology*, 77(3), 297-307. https://doi.org/10.1111/j.1744-7348.1974. tb01406.x

Wyss, U. (2014). *Xiphinema index*, maintenance and feeding in monoxenic cultures. *In: Maramorosch, K., Mahmood, F. (eds). Maintenance of human, animal, and plant pathogen vectors.* Chicago, MI, USA: Science Research Associates, pp. 251-281. https://doi.org/10.1201/b16804-14.